A Common Language Across Healthcare:

Using RESTORE2 & NEWS2 to identify the physically deteriorating patient in Care/Nursing Homes

Training Pack

RESTORE2 uses NEWS2 reproduced from the Royal College of Physicians. National Early Warning Score (NEWS) 2: Standardising the assessment of acute illness severity in the NHS. Updated report of a working party. London: RCP, 2017. The NEWS2 charts must be reproduced in full colour and high resolution only.

RESTORE2 and its components must not be modified/amended in any way.

RESTORE2 is trademarked and copyrighted West Hampshire Clinical Commissioning Group 2019





Joint national winner for 'Excellence in Primary Care'

Endorsed by Steven Brine MP for Winchester & Chandler's Ford

Objectives and Aims

Objective

 To provide staff with an overview of the RESTORE2 tool and the necessary skills and knowledge to apply the tool in practice

Aims

- To provide an understanding of the advantages of applying the RESTORE2 tool to recognise and react to the deteriorating resident
- Train staff on the steps and processes of applying the RESTORE2 tool in practice, including soft signs, recording observations, escalation and communication
- Provide staff with skills required to apply the RESTORE2 tool to their practice to ensure early and appropriate intervention
- Undertake scenarios to ensure that staff are comfortable with using the tool











RESTORE2 is a physical deterioration and escalation tool for care/nursing homes which includes the National Early Warning Score (NEWS2) and promotes a standardised response to the assessment and management of unwell residents. It is not a replacement for clinical judgement and should always be used with reference to the persons care/escalated plan and any agreed limits of treatment

The RESTORE2™ Mini is a 'soft signs' only version of the RESTORE2™ tool for use in settings where it is not possible to take clinical observations.

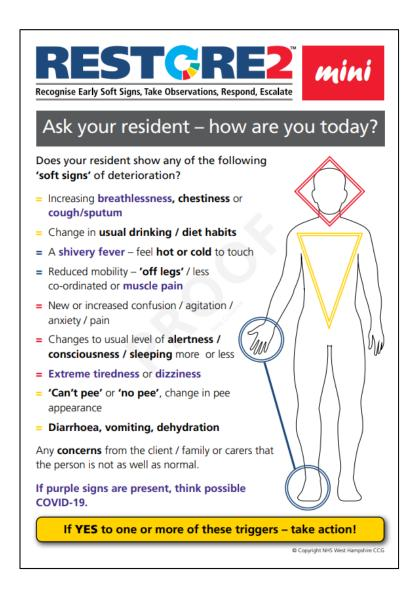








RESTORE2*mini* - A Soft Signs approach to identifying Deterioration



Get your message across

Raise the Alert within your home e.g. to a senior carer, registered nurse or manager.

If possible, record the observations using a NEWS2 based system.

Report your concerns to a health care professional e.g. Nurse/GP/GP HUB/111/999 using the SBARD Structured Communication Tool.

Situation e.g. what's happened? How are they? NEWS2 score if available

Background e.g. what is their normal, how have they changed?

Assessment e.g. what have you observed / done?

Recommendation 'I need you to...'



Decision what have you agreed? (including any Treatment Escalation Plan & further observations)

Key prompts / decisions

Don't ignore your 'gut feeling' about what you know and see. Give any immediate care to keep the person safe and comfortable.

CS50656 NHS Creative 12/2019

RESTORE2*mini* - A Soft Signs approach to identifying Deterioration



Signs someone may be unwell and what should I do?

Ask the person you support – how are you?

Does the person show any of the following 'soft signs' of deterioration?

- Increasing breathlessness, chestiness or cough/sputum
- Change in usual drinking / diet habits
- = A shivery fever feel hot or cold to touch
- Reduced mobility 'off legs' / less co-ordinated or muscle pain
- New or increased confusion / agitation / anxiety / pain
- Changes to usual level of alertness / consciousness / sleeping more or less
- Extreme tiredness or dizziness
- = 'Can't pee' or 'no pee', change in pee appearance
- Diarrhoea, vomiting, dehydration

Any concerns from the person / family or carers that the person is not as well as normal.

If purple signs are present, think possible COVID-19

If YES to one or more of these triggers - take action!

Copyright NHS West Hampshire CDG

Get your message across

Person's name:	NHS No.	D.O.B.	

Raise the alert. If you are a family carer or friend and are worried about the person you support talk to their nurse or GP. In an emergency you may need to call NHS 111 or 999. Support workers or home carers can also do this or consult a colleague or manager. Try using the SBARD Structured Communication Tool (below) to support reporting your concerns.

s	Situation e.g. what's happened? How are they?	Key prompts / decisions
В	Background e.g. what is their normal, how have they changed?	
A	Assessment e.g. what have you observed / done?	
R	Recommendation 'I need you to'	
D	Decision what have you agreed?	
Name of p completin		Signature:
Today's da	ate:	
If you	are worried about the person,	don't just think about it, seek advice.

CISCOSI MAS CINADIO 1/0021




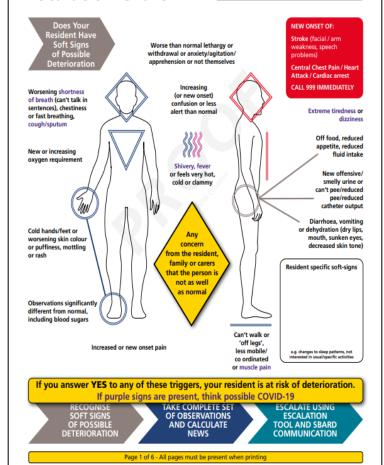
Recognise Early Soft Signs, Take Observations, Respond, Escalate



Adult Physiological Observation &

Escalation Chart





Full Name:	NHS No.	
------------	---------	--

How to use RESTORE2

RESTORE2 whilch includes the National Early Warning Score (NEWS2) promotes a standardised response to the assessment and management of unwell residents. It is not a replacement for clinical judgement and should always be used with reference to the persons carefuscalated plan and any agreed limits of treatment. If you are concerned about the resident or if one observation has changed significantly ABWAYS ACT ON YOUR CONCERNS AND SEEY ADVICE from a competent clinical decision maker e.g. GE, Registered Nurse or AHP.

- This chart uses aggregated (total) NEWS it is important that you understand the residents normal NEWS (the score when they are stable and as well as usual) to support appropriate escalation. You should bry and establish what is normal for residents on admission with a member of the multi-disciplinary beam (e.g. General Practitioner, frailly practitioner).
- Only a Medical Professional can authorise use of the hypercapnic respiratory failure scale for residents who normally have low oxygen levels as part of a diagnosed condition (e.g. COPO)
- Use this chart for all your routine observations as per your local policy. If your resident shows ANY of the soft signs of deterioration, record
 their observations and NEWS immediately on the chart and follow the escalation tool as appropriate, using SBARD to communicate
- There may be a need to re-consider what is normal for the resident following any sustained improvement in their condition or non-acute deterioration.

What's normal for this resident



Print name:

Date:

Signature:

What is the resident normally like? What observations and NEWS are reasonable and safe for them? When would their GP want you to call them? What escalation has been agreed with the resident (or their advocate)?

End of Life (EOL) or Agreed Limit of Treatment

- . All residents should have had the opportunity to discuss their end of life preferences in advance of any crisis
- RESTORE2 must be used in conjunction with the expressed wishes of the resident e.g. treatment escalation plans or advanced care plans.
- RESTORE2 can be used in residents with an agreed limit of treatment (e.g. not for hospital admission, not for resuscitation or not for intravenous antibilitios) to identify recoverable destoration amenable for treatment. It is also useful for anticipating end of life to informations with residents and their relatives—once the resident is on an EOL care pathway, RESTORE2 should be discontinued.

NEWS2 Escalation (get the right help early)

	Suggested Actions (always consider the resident's total NEWS2 in relation to their normal reference score)	Observations
0	Observe – likely stable enough to remain at home Escalate if any clinical concerns / gut feeling	At least 12 hourly until no concerns
1	Immediate senior staff review, escalate if concerned. Repeat observations within 6 hours. If next observations senial identated with no obvious cause anange for GP review suggested within 24 hours. If NEWS is worsaming, move to appropriate escalation point.	At least 6 hourly
2	Immediate serior staff review, if no improvement in NEWS (or the same) within 2 hours, seek GP teleprone assessment within 2 hours 4- GP review within 6 hours. If NEWS is worsaming, move to appropriate excatation point.	At least 2 hourly
3-4 Shape Observation 3	Repeat observations within 30 minutes. If observations = NEWS +3 or more, seek urgent GP telephone or face to face review within 2 hours. If NEWS is worsening, move to appropriate excitation point.	At least every 30 minutes
5-6	Immediate clinical reviewbatkice required. Refer to GP using surgery bypass number or use NHS 111 to contact out of hours. Litgerit transfer to hospital within 1 hour may be required.	Every 15 minutes
7+	Admission to hisspital should be in line with any appropriate, agreed and documented plan of care. Blue light 999 call with transfer to hospital (15 minutes), follow guidance of call handler	Continuous monitoring until transfer

Page 2 of 6 - All pages must be present when printing

															Full Name:							NH	S No.		
Full Name:								NHS	No.] `								-		
								,	_						,		Т							Date	í
		Date	_	_	_	_	_	_	_	_	_	_		т										Time	i
		Time			\vdash	\vdash	+			\vdash			Н	t	3									a25	A+B
	A+B	a25												3	2									21-24	Respirations
Take		21-24												2		\vdash	\vdash							18-20 15-17	Greatleinia
observation	Respirations Inottainle	16-20 15-17		-	\vdash	+-	+-	\vdash	-	-			\vdash	+		\vdash	\vdash							12-14	ملد
calculate	ماد	12-14												İ	1									9-11	
NEWS		9-11												1	3									gS	
		gl			_	-	-		-					3										₂ 06	A+B
	A+B	24-95												1	2									94-95 92-95	SpO, Scale 1
	SpO ₂ Scale 1 ® O Doggo saturation (%)	92-95												2	3									ي 19ء	O opgan asturation (N)
		افو												3	3									a97 on O ₂	SpO _x Scale 2*
Authorising	SpO, Scale 2 ^r	a97 on O ₃ 95-96 on O ₃												3	2									95-96 on O _t	Oxegon orturation (%)
dinidan	Dayyen antaration (%) Ban Scale 2 If target	93-96 an O ₂												1	1	_								93-94 on O _t ₉ 93 on air	Use Scale 2 If target range is 64-62%,
	sage is 65-92%, e.g. in hypercagnic map hatary fall are	ag3 on air												1										88-92	range in 64-62%, e.g. in hypercapula ranginatory in him
		88-92 86-87												1	1									Ø5-07	YORLY ess Scale2 ender the direction of a
Signature 8	"OHE" use Scale2 ander the direction of a	84-85												2										84-85 683%	the direction of a qualified disiden
Date	qual Med disistes	g83%												3		_								A = Air	
	Air or Oxygen?	A = Air												Ι.	2									O:L/min	Air or Oxygen?
		O: L/min			\vdash	\vdash	+	\vdash	_					3	_									a220	_
	C	≥120 201-219												1 3										201-219	C
ACVPU	Blood pressure	101-200												Ī		Ь	_							181-200	Blood pressure nimHg
KEY	mmHg Score uses	161-160 141-160		-	-	\vdash	-	-	-	-	_	_	\vdash	+		\vdash	-	\vdash		\vdash		_	-	141-160	Score uses
$\overline{}$	systolic BP only	121-140												t										121-140	systolic BP only
A		111-120												Ι.										111-120	
Alert		91-100												1 2	1 2									101-110 91-100	
responding,	S	81-90												ļ	_									81-90	(22)
eyes open	"	71-80 61-70			-	+	+-		-					٠,										71-00	-0
=		51-60												1 1	3									51-70 51-60	
C		£10												I										₄ 50	
Confusion	c	≥131 121-130												3	3									a131	c
New onset of	Pulse	111-120			\vdash	+	+-			\vdash				2	2									121-130	Pulse
confusion	Bestelate	101-110												١,										111-130 101-110	Bestsimin
(Do not score If chronic)	-	91-100 81-90												+	1									91-100	
\equiv	₩	71-80												İ		\sqsubseteq								81-90	AA
V		61-70 51-60			\vdash	\vdash	\vdash							Į		\vdash	\vdash	\vdash		\vdash				71-80 61-70	
Verbal		41-50												1										51-60	
moves eyes /		31-40												,	1									41-50	
limbs ör makes sounds		£30		_	<u> </u>	<u> </u>	<u> </u>	_	<u> </u>		_			1	3		-							31-40 430	
tovoice	D	Alert													_	=	_							Alert	
	Conscious ness Score for HEM exert	ν												١,										Confusion	D
P	efcontation (season Hidewsk)	P												1	3									٧	Consciousness Somewhile west
Pain						+	+		+					١.			-							P U	Scare for HDM erget of confesion (no scare if chronic)
responds	E []:	239.1 30.1-39.0°												1	_	_	_								
only to painful	Temperature	37.1-30.0°												Į	2									₈ 59.1 38.1-39:0°	E
stimul	, 0	36.1-37.0° 35.1-36.0°												,										37.1-38.0°	Temperature
\equiv		£35.0°												3										36.1-37.0*	
U		NEWS TOTAL													3									35.1-36.0° 455.0°	
	Next observation of															_								 NEWS TOTA	
Unresponsive unconscious	Escalatio	on of care Y/W Initials				1	1						\vdash	1	_	=	i -								tion due (Minstrin)
				_	_	_		_			_		ш	1										Escalation of	
	Photoco	py this pag	ge If ad	imitting	g/trans	ferring	residen	nt or up	pload to	ambu	iance E	PR												Initials.	

Page 3 of 6 - All pages must be present when printing

Photocopy this page if admitting/transferring resident or upload to ambulance EPR

SBARD Escalation Tool and Action Tracker

(get your message across)

REMEMBER TO SAY: The residents TOTAL NEWS SCORE Is...

Name				
NHS N	o.	Notes	Date, Time, Who	
s	Situation (briefly describe the current situation and give a clear, concise overview of relevant issues). (Provide address, cliect line contact number). I am from (say if you are a registered professional). I am from (say if you are a registered professional). I have address to TOTAL NEWS SCORE is			
В	Background (briefly state the relevant history and what got you to this point). Resident XX has the fellowing medical conditions Resident XX has the fellowing medical conditions The resident does/does not have a care plan or DNACFR form/ agreed care plan with a limit on treatment/hospital admission. They have had (GP review/Investigation/medication e.g. antibiotics recently). Resident XX's condition has changed in the last XX hours. The last set of observations was Their normal condition is The resident is on the following medications			
A	Assessment (summarise the facts and give your best assessment on what is happening) I think the problem is XX. And I have (e.g. given pain relief, medication, sat the patient up etc) OR I am not sure what the problem is but the resident is deteriorating OR I don't know what's wrong but I am really womied			
R D	Recommendation (what actions are you asking for? What do you want to happen next?) I need you to Come and see the resident in the next XX hours AND is there anything I need to do in the magnitime? (e.g. repeat observations, give analysis, estalate to emergency services) Decision (what have you agreed) We have agreed you will visit/call in the next XX hours, and in the meantime I will do XX if there is no improvement within XX, I will take XX action.	Actions I have been (initial & time when	en asked to take nactions completed)	Initials

Photocopy this page if admitting/transferring resident or upload to ambulance EPR

Page 5 of 6 - All pages must be present when printing

The SBARD technique provides an easy-to-remember standardised framework for critical conversations, including what key information will be communicated about a resident's condition and what immediate attention and action is required. Record all your actions and conversations.



Name:					NHS No.			
No	tes	Date, Time,	Who		Notes	Date, Time, Who		
								s
								В
								A
Actions (initial &	I have b time who	een asked to an actions com	take pleted)	Initials	Actions I have to (initial & time who	oeen asked to take een actions completed)	Initials	R D

Photocopy this page if admitting/transferring resident or upload to ambulance EPR

Page 6 of 6 - All pages must be present when printing

RESTORE2 is a physical deterioration and escalation tool for care/nursing homes designed to support homes to:

- Recognise when a resident may be deteriorating or at risk of physical deterioration
- Act appropriately according to the residents care plan
- Obtain a complete set of physical observations to inform escalation and conversations with health professionals
- Speak with the most appropriate health professional in a timely way
- Provide a concise escalation history to health professionals to support their decision making
- Get staff and residents the right support in the right timescale

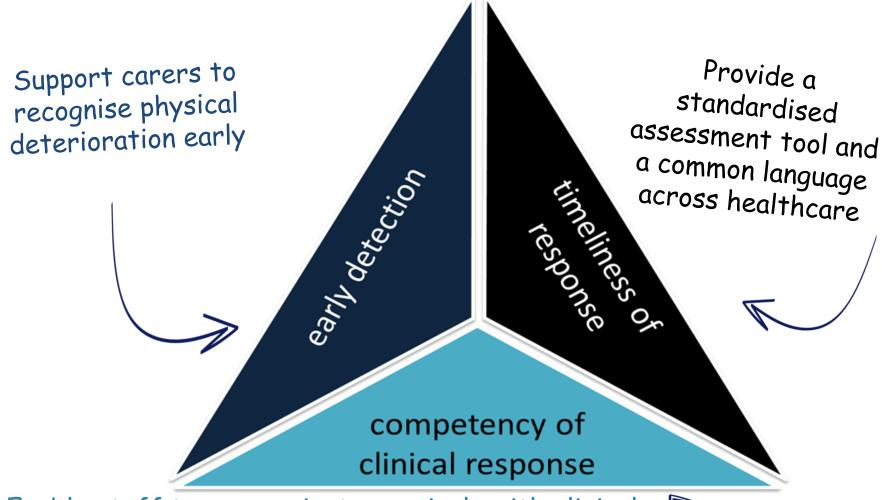








The Triad of Clinical Outcomes



Enable staff to communicate concisely with clinical decision makers to get an effective response

The AHSN Network











Why do your residents need



Recognise early soft-signs, Take observations, Respond, Escalate

Oxygen saturations 10am Resident Y developed 'flu like 91% in air symptoms - referred to the local GP practice who diagnosed a chest infection prescribes antibiotics Not engaging in rehab More lethargic than **NEWS** previously **NOT** Chance to repeat **MEASURED** observations and recognise potential **NEWS** for deterioration NEWS would have been 3 if measured

Nursing Home - GP

5pm Antibiotics have not arrived

 00.10am Resident developed a fever and elevated heart rate and the nursing home contacted the Out of Hours GP service who advised paracetamol and fluids

NEWS

worsening clinical picture

OOH GP did not do a NEWS

advised to wait until morning for antibiotics

NOT MEASURED NEWS

NEWS would have been 8 if measured

Nursing Home – GP – Out of Hours GP

 03.30am Home contacted Out of Hours again because of concerns around falling blood pressure and oxygen levels in the blood worsening clinical picture

Effects of paracetamol in reducing temperature not appreciated

NEWS NOT MEASURED NEWS 7

NEWS would have been 7 if measured

Nursing Home – GP – Out of Hours GP

- 04.00am Home call 999 as so concerned about the resident.
- The resident died in the emergency department at 09.30am due to sepsis



NEWS Score	Mortality
0	0.5%
<5	5.5%

root causes

no-one recognised how sick the resident was response from healthcare services was inadequate

high mortality

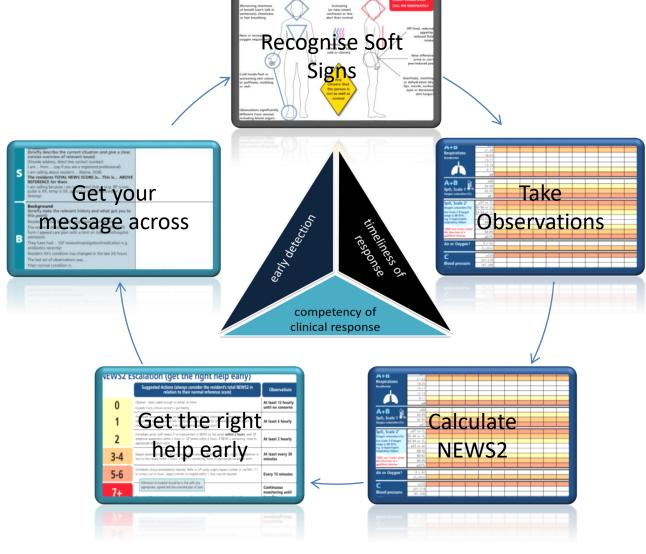
home were unable to effectively communicate their concerns to healthcare professionals

NEWS Score	Mortality
≥5	22%
≥7	27%
≥9	38%

Nursing Home – GP – Out of Hours GP – 999 - Hospital



 RESTORE2 combines soft signs with NEWS2, a clear escalation pathway designed around care homes and an SBARD communication tool and Action Tracker












Identifying the soft signs of deterioration





Recognise early soft-signs, Take observations, Respond, Escalate





What Are Soft Signs of Deterioration?

- Think about an occasion when you were unwell......
- How did you know you were unwell?
- How could you tell when it was getting worse?

- Now let's think about your residents.
- What "soft signs" could they present with?











Ask your resident – how are you today?

Does your resident show any of the following 'soft signs' of deterioration?

- Increasing breathlessness, chestiness or cough/sputum
- = Change in usual drinking / diet habits
- = A shivery fever feel hot or cold to touch
- = Reduced mobility 'off legs' / less co-ordinated or muscle pain
- New or increased confusion / agitation / anxiety / pain
- Changes to usual level of alertness / consciousness / sleeping more or less
- Extreme tiredness or dizziness
- "Can't pee' or 'no pee', change in pee appearance
- = Diarrhoea, vomiting, dehydration

Any **concerns** from the client / family or carers that the person is not as well as normal.

If purple signs are present, think possible COVID-19.

If YES to one or more of these triggers – take action!

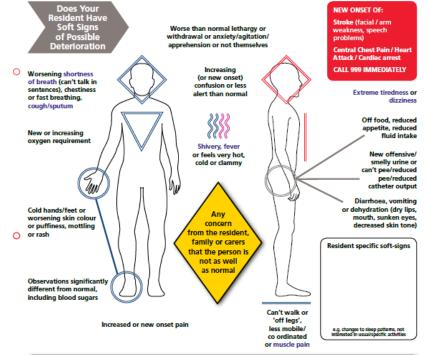
Copyright NHS West Hampshire CCG





Adult Physiological Observation & Escalation Chart





If you answer YES to any of these triggers, your resident is at risk of deterioration.

If purple signs are present, think possible COVID-19

RECOGNISE SOFT SIGNS OF POSSIBLE DETERIORATION TAKE COMPLETE SET OF OBSERVATIONS AND CALCULATE NEWS

ESCALATE USING ESCALATION TOOL AND SBARD COMMUNICATION

Making NEWS accessible



SBARD









NHS Parliamentary Awards

When to call 999

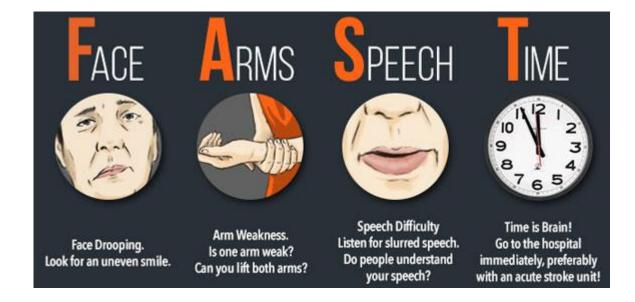
NEW ONSET OF:

Stroke (facial / arm weakness, speech problems)

Central Chest Pain / Heart Attack / Cardiac arrest

CALL 999 IMMEDIATELY

A stroke is a brain attack. It happens when the blood supply to part of the brain is cut off. Without blood brain cells can be damaged or die – do not use RESTORE2 but call 999











When to call 999

NEW ONSET OF:

Stroke (facial / arm weakness, speech problems)

Central Chest Pain / Heart Attack / Cardiac arrest

CALL 999 IMMEDIATELY

All chest pain should be investigated. Get immediate medical help if you think someone is having a heart attack— do not use RESTORE2 but call 999

Call 999 if you have sudden chest pain that:

- spreads to your arms, back, neck or jaw
- · makes your chest feel tight or heavy
- also started with shortness of breath, sweating and feeling or being sick

You could be having a <u>heart attack</u>. Call 999 immediately as you need immediate treatment in hospital.









Understanding your Resident

- Homes are encouraged to understand what is normal for the resident and work
 with GP's or other teams (e.g. frailty teams) to define when another health
 professional would want to be informed of an event this should include knowing
 what a normal set of physical observations looks like for the resident
- Any escalation should be with reference to the residents wishes and advanced care
 plan if a plan does not exist it should be created with the resident or the
 appropriate person with Power of Attorney (health and welfare)
- Essential that there is evidence of a documented Capacity Assessment where Best
 Interests Decisions are being made and that decisions are made with others and
 are clearly articulated









Understanding your Resident

Reference NEWS2 (What's normal for this resident)

Edward is normally fit and active but is often mildly confused in the mornings before breakfast. Normally NEWS score is 0 but in the morning Edward may trigger the AVPU scale – only call a GP if the confusion continues to lunchtime. Edward is for full treatment and admission to hospital if required. Edward becomes agitated when he is becoming unwell which is a good soft sign for him.



Print name: Dr. Davids

Date:

12/4/18

Signature:

DDAVIDS

What is the resident normally like? What observations are reasonable and safe for them? When would your GP want you to call them? What escalation has been agreed with the resident (or their advocate)?

End of Life (EOL) or Agreed Limit of Treatment

- · All residents should have had the opportunity to discuss their end of life preferences in advance of any crisis
- RESTORE2 must be used in conjunction with the expressed wishes of the resident e.g. treatment escalation plans or advanced care plans.
- RESTORE2 can be used in residents with an agreed limit of treatment (e.g. not for hospital admission, not for resuscitation or not for intravenous antibiotics) to identify recoverable deterioration amenable to treatment. It is also useful for anticipating end of life to inform conversations with residents and their relatives once the resident is on an EOL care pathway, RESTORE2 should be discontinued.

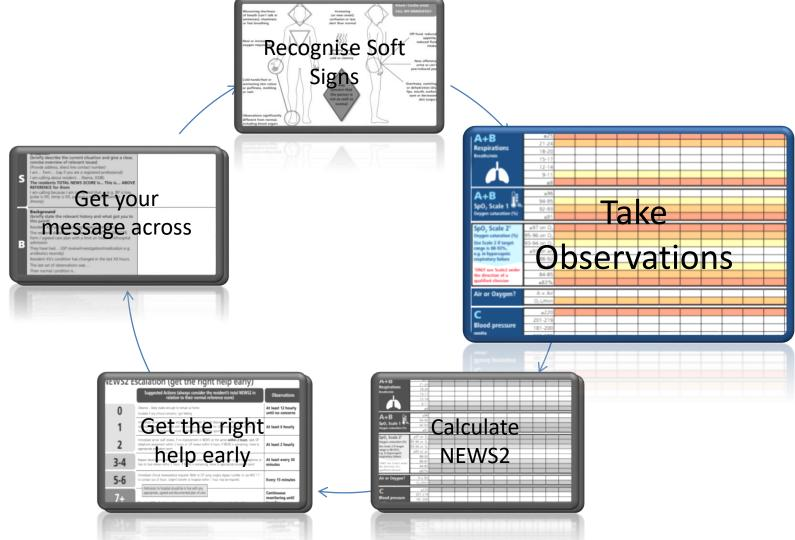








Take Observations



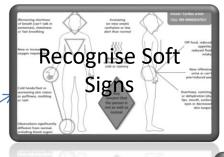







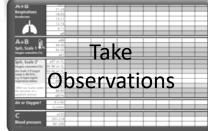


Calculate NEWS2









A+B	a25										
Respirations	21-24										
Breathsimin	15-17	_		_							-
	12-14	_		-			-				\vdash
	9-11										
	9-11										
											_
A+B 0s	×96										
A+B SpO ₂ Scale 1 O. Oxygen saturation (%)	94-95										
SpO ₂ Scale 1 wo	92-93		$\overline{}$				+,				
Oxygen saturation (%)	s91			C			4				
SpO, Scale 21	a97 on O.		\Box		\smile	u					
Oxygen saturation (%)	95-96 on O.										
Use Scale 2 if target	93-94 on O ₂										
range is 88-92%, e.g. in hypercapnic	a93 on air			-	A		$\overline{}$				
respiratory failure	88-92		\mathbf{v}	-1	\mathcal{M}						
'ONEY use Scale2 under	86-87		V	$\exists 1$	V V						
the direction of a	84-85										
qualified clinician	s83%										
Air or Oxygen?	A = Air										
All of Oxygen:	O. Limin										
		_	_	=	_	=		_	_	_	=
C	≥220										
Blood pressure	201-219	_									_
mnita	181-200										_
ming	161 180										









Physical Observations

- Validated tool widely used in acute care comprising six biological measurements:
 - Respiration Rate
 - Oxygen Saturations
 - Temperature

- Systolic Blood Pressure
- Heart Rate
- Level of Consciousness (defined by ACVPU)



SpO₂ Scale 1
Oxygen saturation (%)

Blood pressure mmHg Score uses systolic BP only







- Staff need to have had the appropriate training in taking physical observations
- Homes need to invest in quality equipment for observations and ensure that this is serviced and calibrated regularly
- Staff must take and document complete observations
- Recording should be made in black pen, be clear, dated, timed and signed









	(Authorising)	SpO₂ Scale 2†	≥97 on O ₂								3
	clinician	Oxygen saturation (%)	95-96 on O ₂								2
		Use Scale 2 if target range is 88-92%,	93-94 on O ₂								1
NEW		e.g. in hypercapnic respiratory failure	≥93 on air			_					
		respiratory failure	88-92								
	Signature &	ONLY use Scale2 under	86-87 84-85								2
	Date /	the direction of a qualified clinician	s83%								3
	,			_							3
		Air or Oxygen?	A = Air								
			O ₂ L/min								2
		C	≥220								3
		Blood pressure	201-219								
	A CV/DLL		181-200								
	ACVPU	mmHg Score uses	161-180								
	KEY	systolic BP only	141-160								
			121-140	+		-				\vdash	
	Α		111-120								4
			91-100								2
	Alert		81-90								
	awake &		71-80	_							
	responding, eyes open		61-70								3
	eyes open	<u> </u>	51-60								
,			≤50								
		l .	≥131								3
	_	 	121-130								3
NEW	Confusion	1 ulse	111-120	_							
INLVV	New onset of	E ats/min	101-110								
	confusion (Do not score		91-100	_							
	if chronic)		81-90								
			71-80								
1			61-70								
	V		51-60								
	Verbal		41-50								1
	moves eyes /		31-40								3
	limbs or		≤30								
	makes sounds	D	Alert								[
	to voice	_	Confusion								
	=	Consciousness Score for NEW onset	V								3
	Р	of confusion	Р								
		(no score if chronic)	U								
	Pain	E ∩∈	≥39.1								2
	responds	Temperature	38.1-39.0°								1
	only to	iemperature =	37.1-38.0°								
	painful stimuli		36.1-37.0°								
	Sundi		35.1-36.0°								1
			>35.09								3
	U		NEWS TOTAL								
NIEVAZ /NI a Domoste V		Next observa	tion due (Hrs)								
					 	_		 	_	_	
NEW (No Baseline)	unconscious	Escalatio	on of care Y/N								

Respiration Rate

- RR is the most important parameter but the least recorded
- RR is thought to be the most sensitive indicator of a patient's physiological wellbeing
- RR reflects not only respiratory function as in hypoxia or hypercapnia, but cardiovascular status as is pulmonary oedema and metabolic imbalance i.e. DKA
- Elevated RR is a powerful sign of acute illness and distress, in all patients
- Generalised pain and distress
- Sepsis remote from the lungs
- CNS disturbance and metabolic disturbances such as metabolic acidosis
- Reduced RR is an important indicator of CNS depression and narcosis
- Always take RR over 60 seconds

Physiological parameter	3	2	1 1	Score 0	1 1	2	3
Respiration rate (per minute)	≤8		9–11	12–20		21–24	≥25









Sp0₂ Scoring scales

NEWS2 has two scoring scales for Sp0₂

The new Sp0₂ scoring Scale 2 is only for patients with a prescribed oxygen saturation requirement of 88–92% (e.g. in patients who normally retain Carbon Dioxide and need to do this to drive their respiratory effort (hypercapnic respiratory failure))

- This should only be used in patients confirmed to have hypercapnic respiratory failure on blood gas analysis on either a prior, or their current, hospital admission
- The decision to use the new SpO₂ scoring Scale 2 should be made by a competent clinical decision maker and should be recorded in the patient's clinical notes
- In all other circumstances, the regular NEWS SpO₂ scoring scale (Scale 1) should be used
- For the avoidance of doubt, the SpO₂ scoring scale not being used should be clearly crossed out

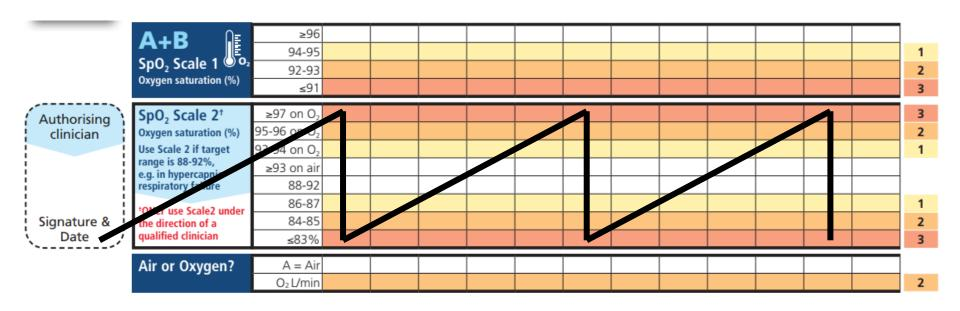








Sp0₂ Scoring scales











Level of Consciousness

- Measured via ACVPU
 (alert, new confusion, voice, pain, unresponsive)
- Alert patient is active, responsive, interacting with people and surroundings, answers questions etc.
- New onset or worsening confusion is now included which excludes residents with confusion as part of their normal disease process
- Voice responds to voice but not spontaneously interacting, may be drowsy, keeps eyes closed, may not speak coherently
- Pain not alert and does not respond to verbal stimuli, responds to painful stimulus
- Unresponsive unresponsive, unconscious

Physiological	Score							
parameter	3	2	1	0	1	2	3	
Consciousness				Alert			CVPU	



A Alert

awake & responding, eyes open

C

Confusion New onset of confusion (Do not score if chronic)



moves eyes / limbs or makes sounds to voice

Pain

responds only to painful stimuli











Escalation – get the right help













Escalation – get the right help

Removes the element of personal interpretation

	Suggested Actions (always consider the resident's total NEWS2 in relation to their normal reference score)	Observations	
0	Observe – likely stable enough to remain at home Escalate if any clinical concerns / gut feeling	At least 12 hourly until no concerns	
1	Immediate senior staff review, escalate if concerned. Repeat observations within 6 hours. If next observations remain elevated with no obvious cause arrange for GP review suggested within 24 hours. If NEWS is worsening, move to appropriate escalation point.	At least 6 hourly	
2	Immediate senior staff review, if no improvement in NEWS (or the same) within 2 hours, seek GP telephone assessment within 2 hours +/- GP review within 6 hours. If NEWS is worsening, move to appropriate escalation point.	At least 2 hourly	
3-4 Single Observation 3	Repeat observations within 30 minutes. If observations = NEWS +3 or more, seek urgent GP telephone or face to face review within 2 hours. If NEWS is worsening, move to appropriate escalation point.	At least every 30 minutes	
5-6	Immediate clinical review/advice required. Refer to GP using surgery bypass number or use NHS 111 to contact out of hours. Urgent transfer to hospital within 1 hour may be required.	Every 15 minutes	
7+	Admission to hospital should be in line with any appropriate, agreed and documented plan of care. Blue light 999 call with transfer to hospital (15 minutes), follow guidance of call handler	Continuous monitoring until transfer	

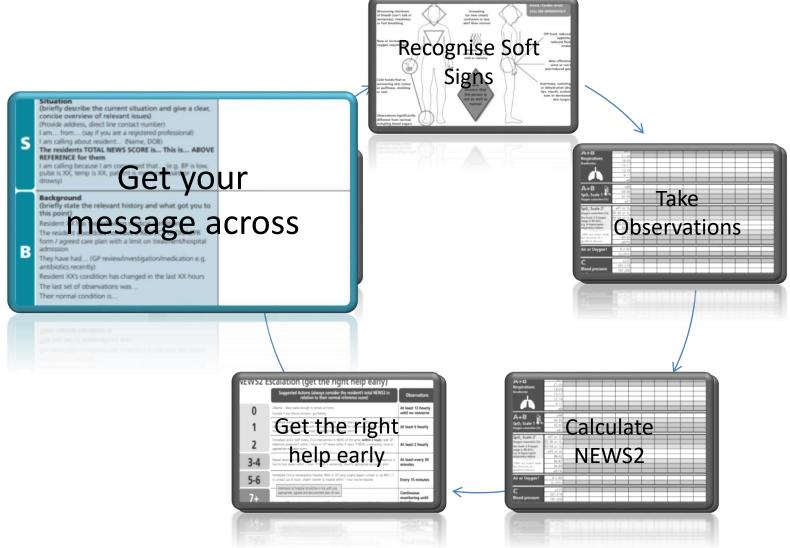








Get your message across











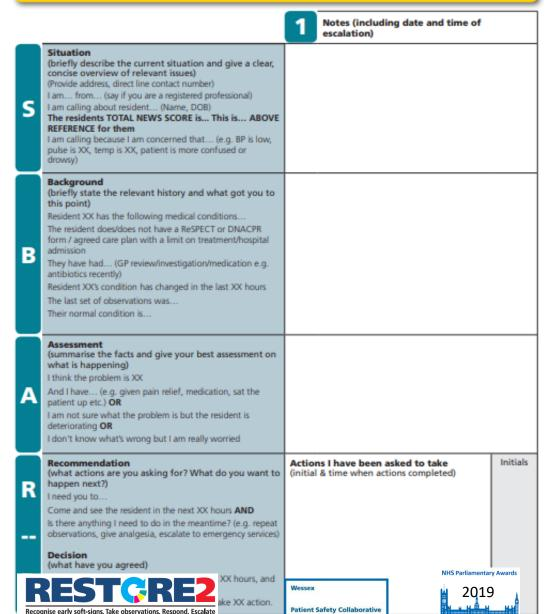
SBARD Escalation Tool and Action Tracker

(get your message across)

REMEMBER TO SAY:

The residents TOTAL NEWS SCORE is... This is... ABOVE REFERENCE for them

- SBARD is a structured method for communicating critical information that requires immediate attention and action
- Five steps:
 - Situation
 - Background
 - Assessment
 - Recommendation
 - Decision





Using RESTORE2 lets do some scenarios



Recognise early soft-signs, Take observations, Respond, Escalate



Case Study 2

Charlie

Charlie



Charlie is 67 yrs old

Admitted to home as unable to cope and has reduced mobility

Full capacity No respiratory problems

Observations

Resps 16 per minute

Sats 96%

BP 125/90

P88

ACVPU= A

T 37

Normal News2 Score



Normal NEWS 2 Score "0"

Monthly observations stable for first 3 months of his stay

Soft Signs



One morning you notice that Charlie is reluctant to eat his breakfast and feels he needs to go back to bed for a rest

When you check on Charlie an hour later you feel his hands are colder than normal

WHAT DO YOU DO?

Observations and reassess



news

Observations NEWS2

Reps 20

Sats 95% Score 2

BP 115/80

P95

A- Alert

T 37.5

WHAT DO YOU DO?

Escalation plan



Refer to escalation plan

2 hrly obs

Request senior staff review

Repeat observations 2 hrly

No change

NEWS2 score 2

Document, Document, Document

What do you do?

Escalation – get the right help

Removes the element of personal interpretation

	Suggested Actions (always consider the resident's total NEWS2 in relation to their normal reference score)	Observations
0	Observe – likely stable enough to remain at home Escalate if any clinical concerns / gut feeling	At least 12 hourly until no concerns
1	Immediate senior staff review, escalate if concerned. Repeat observations within 6 hours. If next observations remain elevated with no obvious cause arrange for GP review suggested within 24 hours. If NEWS is worsening, move to appropriate escalation point.	At least 6 hourly
2	Immediate senior staff review, if no improvement in NEWS (or the same) within 2 hours, seek GP telephone assessment within 2 hours +/- GP review within 6 hours. If NEWS is worsening, move to appropriate escalation point.	At least 2 hourly
3-4 Single Observation 3	Repeat observations within 30 minutes. If observations = NEWS +3 or more, seek urgent GP telephone or face to face review within 2 hours. If NEWS is worsening, move to appropriate escalation point.	At least every 30 minutes
5-6	Immediate clinical review/advice required. Refer to GP using surgery bypass number or use NHS 111 to contact out of hours. Urgent transfer to hospital within 1 hour may be required. Admission to hospital should be in line with any appropriate, agreed and documented plan of care. Blue light 999 call with transfer to hospital (15 minutes), follow guidance of call handler	Every 15 minutes
7+		Continuous monitoring until transfer









Refer to escalation plan



Repeat observations

NEWS2 score now 4

Reps 22

Stats 95%

Bp 115/70

P 95

Alert

T 38

What do you do?

Refer to escalation plan

Next step



- Repeat observations every 30 minutes
- Seek Urgent GP advice
- How would you give the information to the GP

SBARD



Situation

I am ringing because I am concerned regarding one of my residents
Charlie has been with the home for 3 months and is generally fit and well
I became concerned as he is off his food and unusually lethargic
His reference/normal NEWS2 score is 0
We have been monitoring his observations over the day and his NEWS2 Score has risen to 4

Background

Charlie is 67yrs old and alert with full capacity
He is on medication for hypertension but no other medication
He has not required medical review since joining the home

His last set of observations are : Reps 22, Stats 95%, Bp 115/70, P 95 Alert ,T 38

SBARD



Assessment

I am not sure what the problem is but he is deteriorating

Recommendation

Please could you visit to review Charlie?

Is there anything I can do whilst I am waiting for you?

GP- Advice please give 1g of paracetamol and continue with observations

Decision

GP – will visit in the next two hours after surgery Continue with observations and call back if Charlies condition changes before the GP arrives

Outcome



- Charlie is reviewed by GP
- Antibiotics prescribed (UTI)
- Advised to continue observations in line with the escalation tool until Charlie returns to his "Normal"

Reflection



What did you do?

- Recognised soft signs
- Monitored observations (as appropriate for your home)
- Used SBARD to communicate your concerns
- Achieved a GP review in a timely manner

Feedback



"Beneficial to have standardised tool for when agency nurses are on duty"

Angela from Cross and Passion said how energised she felt after the course and wanted to thank-you again" Four staff members received the Restore2 training, including myself, we all found it very interesting and extremely helpful. The training makes you focus on your residents' general state of health, you learn to be so much more aware of signs that could mean deterioration and it gives you the confidence and knowledge, especially non-clinical staff, to discuss a deteriorating resident with a clinician. We all felt that the training is invaluable through the COVID19 pandemic, when residents' symptoms may not be obvious, but with base lines and observations embedded into care plans, I feel we are now much better equipped to monitor our residents"

Johannah Houghton Manager Sable Cottage

Staff are clear as to what is required of them. Some staff can lack confidence or experience when dealing with residents whom present as unwell. The Restore 2 document is user friendly and it is easy to interpret data / score / action required.

"Restore 2 is simple"
to use and is also a
nationally
recognised tool
which is useful when
liaising with
paramedics"

"I have just attended the first virtual RESTORE2 training session. I just want to say that the training was excellent. My Deputy attended also. I intend to book more staff on the next two dates"

Recognition and endorsements

Guidance from the CQC, DHSC, NHSE and PHE (31/7/20) includes reference to RESTORE2[™] in their Admission and care of residents in a care home during COVID-19. The guidance states that the NHS will be supporting care home professionals to use well evaluated tools such as RESTORE2[™] and NEWS2, accompanied by support and access to specific equipment such as pulse oximeters, which can also help determine whether a resident is unwell and as a way of monitoring residents with symptoms.

The British Geriatrics Society have recommended the use of RESTORE2[™] in their "COVID-19: Managing the COVID-19 pandemic in care homes" (BGS 25/3/2020) which states: "If taking vital signs, care homes should use the RESTORE2[™] tool…" …"to recognise deterioration in residents, measure vital signs and communicate concerns to healthcare professionals."

Learning Disabilities Mortality Review (LeDeR) programme have recommended that NEWS2, as used in tools such as RESTORE2TM, is adapted and then adopted as a means to capture baseline and soft signs of acute deterioration in physical health for people with learning disabilities by:• Involving people with learning disabilities, their families and professional organisations. • Disseminating for use across acute, primary and community settings.2019 Annual report of the English Learning Disabilities Mortality Review (LeDeR) programme (LeDeR 16/7/20) The report can also be downloaded from the resources zone on this webpage.



Recognise early soft-signs, Take observations, Respond, Escalate